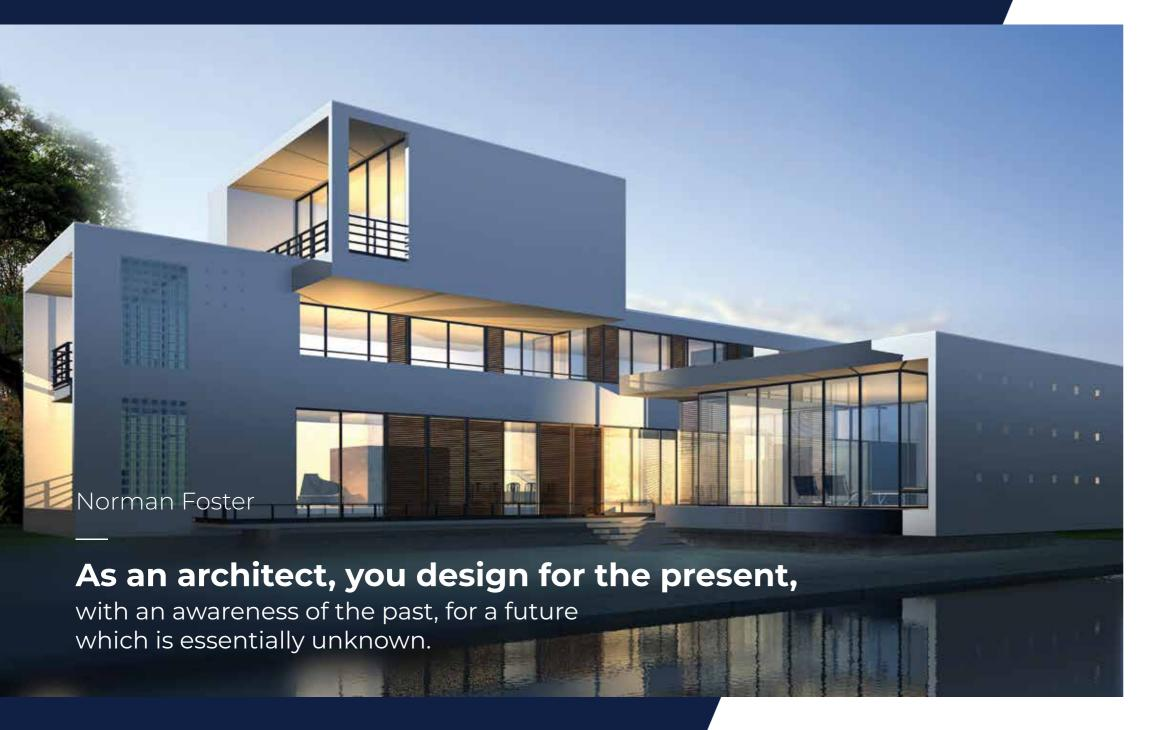




PREMIUM SOLUTIONS

ALUMINIUM WINDOWS, DOORS AND SUN PROTECTION







MB-77HS Lift & Slide Door	5
MB-77HS Lift & Slide Door / Corner System	7
MB-59 SLIDE GALANDAGE Sliding Balcony Door	11
Panel Door based on MB-79N, MB-86N and MB-104 PASSIVE	15
MB-SKYLINE Frameless Sliding Door	19
MB-SKYLINE TYPE R Concealed Sliding Door	23
MB-104 PASSIVE Doors & Windows for Passive Houses	25
MB-86N Doors & Windows for Energy-Efficient Houses	29
MB 79N SI window and door systems for energy-efficient houses	33
MB-86 FOLD LINE HD Folding Door	35
MB-GLASS BARRIER External Barrier	39
Windows, doors, curtain walls and roller shutters SECURITY SYSTEMS	41
MB-SLIMLINE Slim Profile Window	45
MB-FERROLINE Slim Profile Window	47
Pergola MB-OPENSKY 120 and MB-OPENSKY 140	49
SKYFLOW External Venetian Blinds	51
SKYROLL External Venetian Blinds	53
Woodgrain, Concrete-Like, RAL & Structured Finishes	55



Lift & Slide Door



MB-77HS

Glazed walls look extremely elegant, modern and give the interior its unique character while making it brighter and bigger. On the ground floor of the family house, it will allow to watch the garden change with the seasons. At higher floors, the occupants can enjoy panoramic views on the city or on the surrounding areas. It's a solution for the living room or bedroom that can also connect the home space with terrace or balcony.



Lift & Slide Door / Corner System



MB-77HS

Lift & slide door is the perfect integrating element that connects rooms or winter gardens with outdoor spaces. It provides a convenient exit to the balcony, terrace or garden. Another advantage of the **MB-77HS** system is that it makes the natural environment part of the daily experience and, when in open position, it does not take up space inside the room for even greater comfort of use.

With its first class performance, **MB-77HS** meets all the requirements for this family of products. The system allows to produce exclusive, largesized doors with double or triple glazing units, while the materials and the used technical solutions help to achieve a high degree of thermal and noise protection.

An unobstructed view into your outdoor living space


Lift & Slide Door / Corner System



MB-77HS

MB-77HS HI system allows to produce double or triple-rail constructions with a low-level threshold and exceptionally impressive, 90° and 270° corner constructions, to obtain a very large space once the door is open.

Thanks to their properties, MB-77HS-based doors are ideal for both family houses, comfortable apartments or hotels.



Sliding Balcony Door

MB-59 SLIDE GALANDAGE

MB-59 SLIDE GALANDGE is a balcony door system that slides straight into brick walls in such a way that after opening, the door leaf remains completely hidden. This is a particularly important feature of the system – doors installed that way fully connect indoor and outdoor living spaces.

ALUPROF __ 11

Unlimited connections for indoor and outdoor

Sliding Balcony Door

MB-59 SLIDE GALANDAGE

MB-59 SLIDE GALANDAGE system has slender and extremely resistant, 3-chambered profiles, to ensure thermal insulation, and allows to produce large, panoramic glazing. It also offers 2-or 3-rail solutions for doors with wide clear passage size.

living spaces



Panel Door Based On

MB-79N, MB-86N and MB-104 PASSIVE

First impressions are lasting and the entrance to a home should be no different. Aluprof's diverse range of doors allow buyers to match their home with their specific aesthetics, structure and thermal requirements.

An issue that requires careful consideration before buying a front entry door is the thermal performance. Aluprof offers its energy-efficient panel door system with heat transfer coefficient U_D at a level as low as 0.44 W/(m²K). When choosing our door, there are other performance criteria to consider, such as the water resistance. It is the system's ability to resist or protect against unwanted water, particularly in adverse conditions (driving rains, windstorm). Aluprof offers a panel door system that is highly resistant to water (Class 7A).



Panel Door Based On

MB-79N, MB-86N and MB-104 PASSIVE

Infill panels are used in door leaves that are based on MB-79N, MB-86N & MB-104 PASSIVE systems and come in a variety of colours and finishes, including woodgrain finish. Those elements can be milled, decorated or made with insulating glass units. Panel doors can be fabricated in large sizes – up to 1.40 m (W) and almost 2.60 m (H). All this makes for a perfect entry door.



Frameless Sliding Door MB-SKYLINE

New build or existing homes can benefit from the MB-SKYLINE to flood living spaces with natural light and space. The system is threshold-free and ensures a seamless indoor/outdoor connection

The slim construction with narrow profiles is lightweight and delicate, giving the impression of an almost uniform glazing, delicately divided with lines, and perfectly fits into the luxury design.


ALUPROF __ 19





MB-SKYLINE-based sliding door provides the user with a comfortable, threshold-free passage and ensures the connection of indoor and outdoor living spaces.

The leaves may be massive, but no great effort is required to slide them open and closed and the mechanism that operates them is almost soundless




Concealed Sliding Door



The main features of the MB-SKYLINE TYPE R are the completely invisible profile of the door leaf, the slender mullion 25 mm and the shallow frame.

The maximum height for a structure based on the system is no less than four metres and, if the drive is fitted on the outside rather than being hidden, then the moving leaf can weigh as much as 1200 kilos.

ALUPROF **—** 23





Thanks to innovative technologies, aluminium constructions allows to produce windows and doors that combine high thermal performance and large sizes. A good example of such a product is the MB-104 PASSIVE window & door system that meets all the requirements for window and door joinery in passive building. Due to its strong and relatively lightweight aluminium construction, the system is ideal for use in large panoramic glazing.

Windows and doors

for passive and energy-efficient houses

> Windows & Doors MB-104 PASSIVE

MB-104 PASSIVE exceeds current regulations in terms of tightness and thermal performance. Thermal performance for openable window achieves U_W from 0.53 W/(m²K) and U_D from 0.60 W/(m²K) for doors. The system is certified by Passive House Institute Darmstadt, and is recommended for use in passive and energy-efficient buildings.





MB-86N


The highly performant MB-86N window & door system can be easily tailored to users' needs. Its profiles are designed in 3 variants depending on the requirements of thermal energy savings: ST, SI, SI+.





MB-86N SI

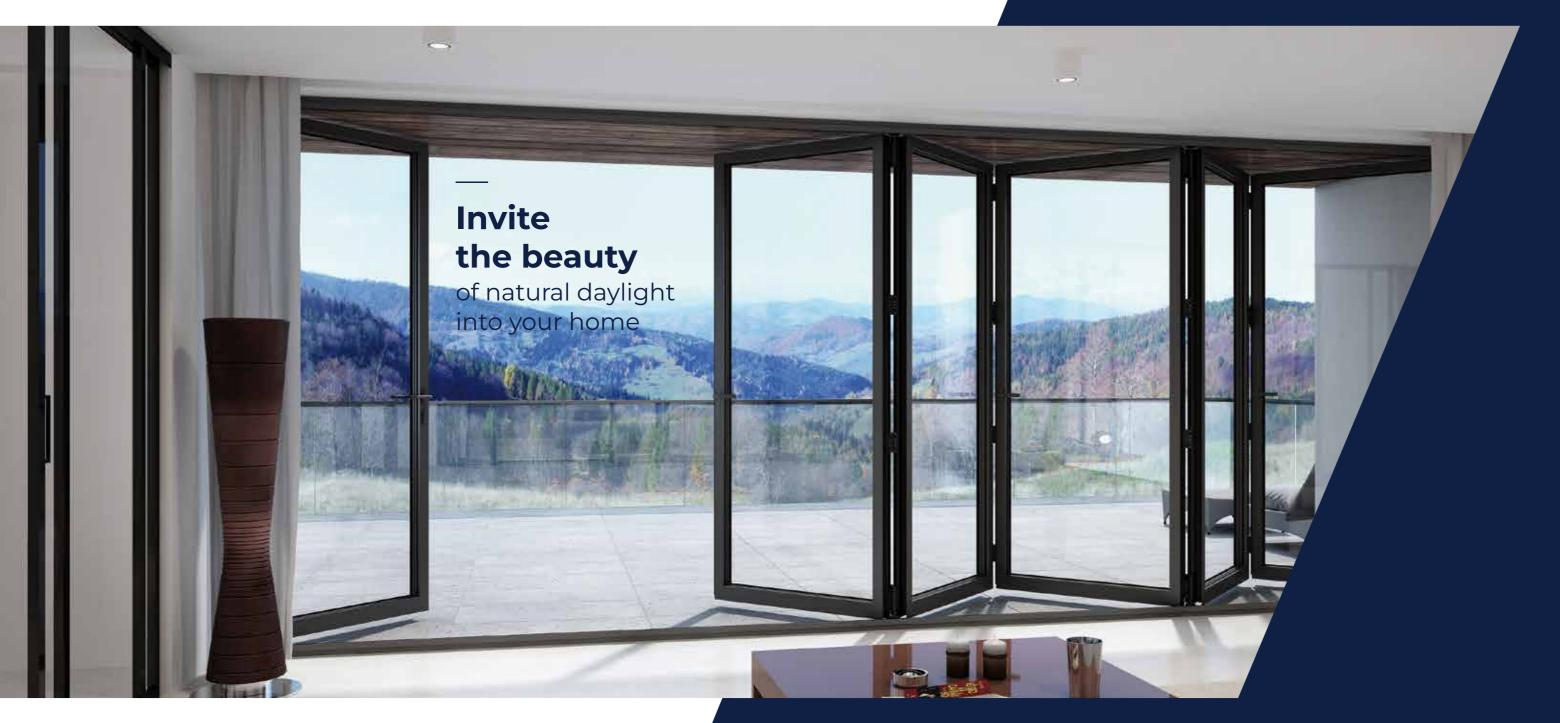
The MB-86N is an aluminium window and door system to feature a material with outstanding thermal properties. This makes it possible to produce an energy-saving structure with a Uw coefficient starting at 0.62 W/(m²K). Highly resistant profiles of the MB-86N SI Series allow to produce large size, heavy constructions while the wide range of profiles guarantees the desired aesthetics and resistance. Our wide range of glass options allows to use all common types of triple glazing, sound insulating or burglar-resistant units.





MB-79N SI

The MB-79N window and door system was designed with the intention of meeting the increased thermal insulation. It is available in several thermal insulation variants, making it a simple matter to match the product to the demands of a given development. The warmest version is the MB-79N SI, which features one of the best parameters of its class, with a U_w starting at 0.64 W/(m^2K). The system can be used to create a wide range of structures, including fixed, turn, tilt, tilt-and-slide windows and exterior single and double doors.



Folding Door



MB-86 FOLD LINE HD folding door offers greater flexibility and virtually eliminates the barrier between the interior space and its surroundings. Such door can perfectly combine the interior space (home, café, restaurant) with the terrace or the outside area that is used seasonally.

ALUPROF _ 35



Folding Door



With its excellent technical features, MB-86 FOLD LINE HD Series is a solution that is very convenient in everyday use and allows to produce large size constructions. The bifold doors can open outwards or inwards and the panels can be freely configured. It is available as a corner or panoramic structure and can be assembled with up to eight panels. This stateof-the-art product is designed to meet the exhaustive demands of users, architects and developers alike.



External Barrier



MB-GLASS BARRIER Series external barriers are used in French windows (large glazed doors, typically opening on to a garden or balcony) to prevent from falling. In such windows, glass barriers are also an additional partition that reduces noise coming from the outside. When attached to aluminium windows, they can perfectly fit their colour. Also, they can be attached to PVC or wooden windows.



Windows, Doors, Curtain walls and Roller shutters



Burglar-resistant window & door constructions are based on standard system solutions: MB-79N, MB-86N & MB-104 PASSIVE that use resistance-enhancing elements – antiburglary glass, elements and hardware intended for such applications. These solutions are classified burglary-resistant (classes RC1 to RC3). Specialised solutions classified RC3i and RC4 are also available.



Windows, Doors, Curtain walls and Roller shutters




Burglar-resistant constructions can also be produced using MB-77HS lift & slide patio door and MB-SR50N & MB-TT50 mullion/transom curtain walls. These products are complemented by ALUPROF's burglar-resistant systems for roller shutters. These solutions help to provide an increased level of protection wherever it is required: in single-family houses, offices or special-purpose facilities



Slim Profile Window MB-SLIMLINE

With its very small-in-width aluminium profiles visible from the outside of the construction, MB-SLIMLINE windows allow to produce lights in two variants-with visible or invisible profiles (SG) from the outside of the envelope. When invisible lights are used, the appearance of openable and fixed units is almost identical which makes the entire construction look refined in every detail.


Due to the structure of external profiles, this system can also greatly substitute old-style windows, made of steel profiles and maintain a similar appearance from the outside of the envelope while significantly increasing thermal performance of the partition.



Slim Profile Window MB-FERROLINE

MB-FERROLINE window with thermal break is perfectly suitable for renovation of historic buildings and helps to preserve the appropriate appearance of windows that can imitate traditional steel windows, while ensuring very good technical performance of the construction. Available are different styles of open-in and open-out windows and fixed windows which are highly resistant and very performant in terms of water and air tightness, thermal and sound insulation.

Building on proven solutions and offering a whole range of appropriately shaped, new profiles, MB-FERROLINE allows to produce constructions that fit the appearance of the building.



Pergola



The pergola is a very versatile solution for covering large areas. It is certainly a stylish addition, perfectly matching the trends of modern construction.

The product will prove useful not only in the case of single-family houses as part of terrace or garden development, but also in commercial buildings, being a modern and practical element of roofing summer gardens in cafés or restaurants. Thanks to the possibility of using side screens or sliding glass panels, the pergola may be used regardless of the prevailing weather conditions.



External roller blinds SKYFLOW

Fitting façades with external venetian blinds is a highly practical way of blocking out the sun and effectively protecting interiors from overheating while providing comfortable optical conditions Regulatable slats are typical feature of these products, giving users the freedom to select the angle and degree of shading which works best for them. At the same time, the aesthetic profile of the slats and the aluminium structural elements in the form of the headbox and guides, give façades a contemporary, original look.

Elegant protection from intensive exposure to the sun

External roller blinds



External roller blinds are a highly functional solution which is frequently used for public and residential buildings alike. The main advantage of these blinds is the protection they provide interiors against exposure to the sun thanks to the specialist, technical fabrics. They also provide privacy by stopping people outside from seeing in, while giving users an excellent view out.

In addition, they offer optical comfort by acting as an effective barrier to exterior light and minimising the screen glare it can trigger. The Aluprof range offers three systems, the SkyRoll Zip, the SkyRoll Classic and the SkyRoll Eco.

ALUPROF

HOME.aluprof.com

Please visit our site home.aluprof.com to learn more on energy-efficient aluminium systems for the construction industry.



WOODGRAIN & CONCRETE EFFECT COATINGS



COLOURS: RAL & STRUCTURED*



* All RAL colours and structured colours as per offer. The colours may vary slightly from the finished product.



Download the folder to your device



ALUPROF SA Plant in Bielsko-Biała, ul. Warszawska 153, 43-300 Bielsko-Biała, Poland tel. +48 33 81 95 300, fax +48 33 82 20 512, e-mail: aluprof@aluprof.eu

ALUPROF SA Plant in Opole, ul. Gosławicka 3, 45-446 Opole, Poland tel. +48 77 400 00 00, fax +48 77 400 00 06, e-mail: opole@aluprof.eu

