









# Comfort is just a step away

ront entry doors, aren't they one of the most important parts of our home? They protect us from the cold, from the rain or the burglars, to mention just these examples. Doors also keeps us away from street noise. But how do you make the right choice, and buy a door that will meet our expectations and serve us for years? An issue that requires careful consideration

before the purchase is the heat transfer coefficient (U). The lower its value, the more heat will stay with us inside. Aluprof offers panelled doors with the  $U_D$  coefficient of 0.44 W/ (m<sup>2</sup>K).

When choosing our door, let's not forget to check out their water resistance. It's the water resistance of the door that will keep the driving rain outside in times of strong winds and heavy rain. Water resistance of the front entry door is rated from 3A to 9A. The higher the class, the better the door protects our home. Aluprof offers panelled doors rated 7A.

Infill panels are included in door leaves based on the MB-70, MB-70HI, MB-86 & MB-104 Passive system, and come in a variety of colours and structures. The elements can be milled, decorated with inlays or made of insulated glass. Panelled doors can be fabricated very large and high – up to 1.40 m (W) and almost 2.60 m (H). If, therefore, we dream of an impressive front entrance, this will be the perfect choice. But above all, the door should fit to the style of your home. If our interiors are the traditional ones, we should opt for a leaf with glass panels or wooden-like veneer. Lovers of modern interior can choose among RAL colours, think shade of graphite.

Let's take some time and choose a door with which we will create a beautiful entrance that will enchant our guests and will make us feel like we were in a safe haven.

### MB-104 Passive

# $U_D$ from 0.44 W/m<sup>2</sup>K

Aluprof's panel door uses thermally insulated aluminium profile system – MB-104 Passive is the most technologically advanced door system offered by Aluprof. The leaf profile can be combined with special infills, aligned with the surface of the frame. The system is dedicated to passive and energy-efficient buildings.

# Elegant decorative panels, available in may different patterns and RAL colours and wood effect finishes The Butterns and AERO Design variants: SI, SI+ and AERO Central gaskets around the leaf and the frame to seal, cover, and increase the thermal insulation of the door

### Technical details:

Frame depth	95 mm
Leaf depth	95 mm
Infill panel thickness	44 - 95 mm
Maximum dimensions of the leaf	(HxL) L up to 1400 mm, H up to 2600 mm

### Technical parameters:

Air permeability	Class 3, PN-EN 12207:2001
Water tightness	Class E1200 (1200 Pa), PN-EN 12208:2001
Wind load resistance	Class C4/B4, PN-EN 12210:2001
Thermal insulation	U <sub>D</sub> from 0,44 W/m <sup>2</sup> K
Burglary-resistance	RC2

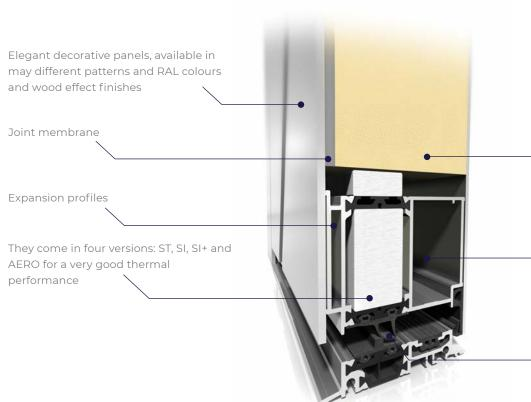
XPS extruded polystyrene with enhanced thermal insulation

95 mm-wide warm threshold -the same width as the threshold and frame

### **MB-86**

## $U_D$ from 0.66 W/m<sup>2</sup>K

Aluprof's panel doors use thermally insulated aluminium profile system – MB-86 – which, just like the MB-104 Passive system, is dedicated to energy-efficient and passive building. The leaf profile can be combined with special infills, aligned with the surface of the frame.



### Technical details:

Frame depth	77 mm
Leaf depth	77 mm
Infill panel thickness	44 - 77 mm
Maximum dimensions of the leaf	(H x L) L up to 1400 mm, H up to 2600 mm

### Technical parameters:

Air permeability	Class 3, PN-EN 12207:2001
Water tightness	Class E900 (900 Pa), PN-EN 12208:2001
Wind load resistance	Class C5/B5, PN-EN 12210:2001
Thermal insulation	U <sub>D</sub> from 0.66 W/m²K
Burglary-resistance	RC2

XPS polyurethane foam ensures an excellent thermal insulation

Rigid and durable aluminium profiles permit the fabrication of largedimensioned doors

Specially designed weather strips provide high water tightness and low air permeability, bringing both a comfort and a potential for cost savings

### MB-70

## $U_D$ from 0.9 W/m<sup>2</sup>K

The structure of panel doors is based on the popular thermally broken aluminium sections MB-70 and MB-70HI which complete the range of energy-efficient doors in the Aluprof portfolio. Similarly to other panel door system the leaf profile is designed for coupling with special infill panels that can be installed flush with the door frame plane.

# Elegant decorative panels, available in may different patterns and RAL colours and wood effect finishes The Bush and wood effect finishes Two design variants: MB-70 and MB-70HI for a very good thermal performance

### Technical details:

Frame depth	70 mm
Leaf depth	70 mm
Infill panel thickness	44 -70 mm
Maximum dimensions of the leaf	(H x L) L up to 1200 mm, H up to 2400 mm

### Technical parameters:

•	
Air permeability	Class 4, PN-EN 12207:2001
Water tightness	Class 7A (300 Pa), PN-EN 12208:2001
Wind load resistance	Class C5/B5, PN-EN 12210:2001
Thermal insulation	U <sub>D</sub> from 0.9 W/m <sup>2</sup> K
Burglary-resistance	RC2

XPS extruded polystyrene with enhanced thermal insulation

Specially designed weather strips provide high water tightness and low air permeability, bringing both a comfort and a potential for cost savings



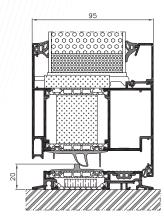
door drzwi Tür portière puerta vrata dveře door drzwi portière puerta vrata dveře

### **BASIC**



### Insert panels

- Triple glazing units, Ug coefficient of U<sub>a</sub> 0.5 W/m<sup>2</sup>K or of 0.7 W/m<sup>2</sup>K
- 44 and 52 mm thick panels
- Thermal transmittance for MB-70HI doors  $U_D$  from 1.3 W/m<sup>2</sup>K, for MB-86 doors  $U_D$  from 0.8 W/m<sup>2</sup>K, and for MB-104 doors  $U_D$  from 0.63 W/m<sup>2</sup>K
- Product variants: ST, HI, SI, SI+ and Aero

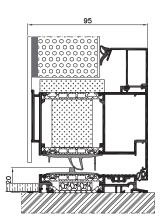


### **CLASSIC**



### Aligned on one side

- Triple and quadruple glazing units,
   U<sub>a</sub> coefficient of U<sub>a</sub> 0.5 W/m<sup>2</sup>K or of 0.7 W/m<sup>2</sup>K
- 44 and 65 mm thick panels
- Thermal transmittance for MB-70HI doors  $\rm U_D$  from 1.10 W/m²K, for MB-86 doors  $\rm U_D$  from 0.64 W/m²K, and for MB-104 doors  $\rm U_D$  from 0.48 W/m²K
- Product variants: ST, HI, SI, SI+ and Aero

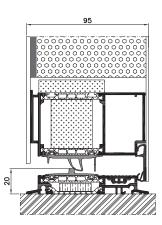


### **EXCLUSIVE**

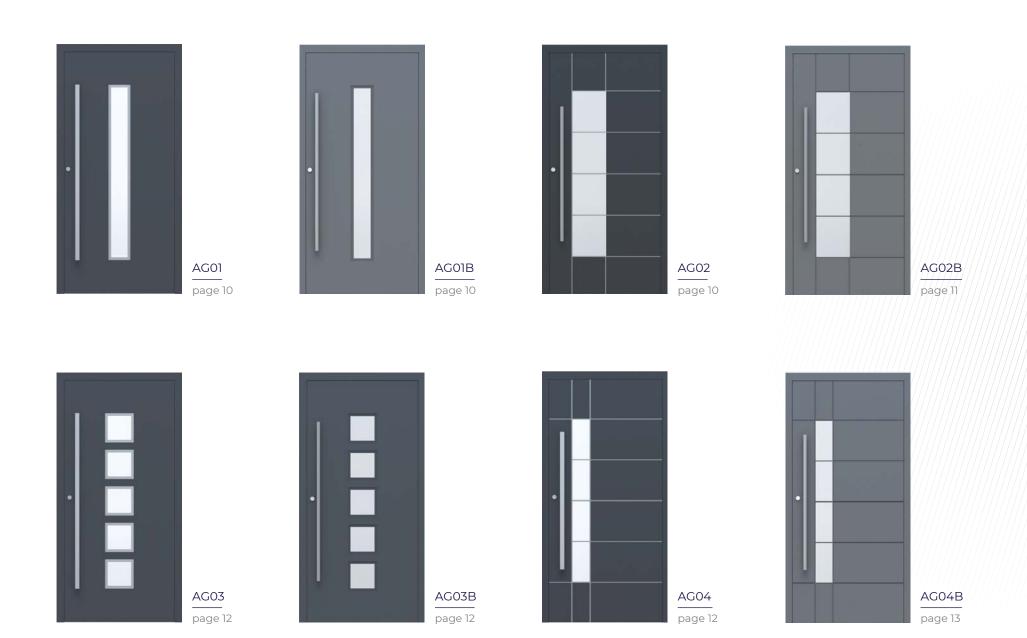


### Aligned on both sides

- Quadruple glazing units, Ug coefficient of U<sub>a</sub> 0.5 W/m<sup>2</sup>K or of 0.7 W/m<sup>2</sup>K
- 70 mm thick panel (MB-70 and MB-70HI),
   77 mm (MB-86) and 95 mm (MB-104 Passive)
- $\bullet$  Thermal transmittance for MB-70HI doors  $\rm U_D$  from 0.9 W/m²K, for MB-86 doors  $\rm U_D$  from 0.63 W/m²K, and for MB-104 doors  $\rm U_D$  from 0.44 W/m²K
- Product variants: ST, HI, SI, SI+ and Aero



All available models can be inserted into the profiles or glued on one or both sides.



### // AG SERIES MODELS











AG07 page 15









AG010 page 17







- AQ 10 1600 door pull handle made of high-grade steel
- Glazing (front): VSG 33.1
- Glazing (center): sandblasted glass
- Inlay: flush inox inlay
- Colour: RAL 7016

### AG01B

- AS 10 1400 door pull handle made of high-grade steel
- Glazing (front): VSG 33.1
- Glazing (center): sandblasted glass
- Inlay: milled
- Colour: RAL 9007

- AQ 10 1200 door pull handle made of high-grade steel
- Glazing (front): VSG 33.1
- Glazing (center): sandblasted glass with transparent strips
- Inlay: flush inox inlay
- Colour: RAL 7016



### AG02B

- AS 10 1200 door pull handle made of high-grade steel
- Glazing (front): VSG 33.1
- Glazing (center): sandblasted glass with transparent strips
- Inlay: milled
- Colour: RAL 9007









- AQ 10 1600 door pull handle made of high-grade steel
- Glazing (front): VSG 33.1
- Glazing (center): sandblasted glass
- Inlay: flush inox inlay
- Colour: RAL 7016

### AG03B

- AQ 10 1600 door pull handle made of high-grade steel
- Glazing (front): VSG 33.1
- Glazing (center): sandblasted glass
- Inlay: milled
- Colour: RAL DB703

- AQ 10 1200 door pull handle made of high-grade steel
- Glazing (front): VSG 33.1
- Glazing (center): sandblasted glass with transparent strips
- Inlay: flush inox inlay
- Colour: RAL 7016



### AG04B

- AS 10 1200 door pull handle made of high-grade steel
- Glazing (front): VSG 33.1Glazing (center): sandblasted glass with transparent strips
- Inlay: milled
- Colour: RAL 9007







- AQ 10 1600 door pull handle made of high-grade steel
- Inlay: flush inox inlay
- Colour: RAL 7016

### AG05B

- AW 10 door pull handle made of high-grade steel
- Inlay: milled
- Colour: RAL 9007

- AS 10 800 door pull handle made of highgrade steel
- Glazing (front): VSG 33.1
- Glazing (center): sandblasted glass with transparent strips
- Colour: RAL 7001

### // AG SERIES MODELS



- Door pull handle, high-grade steel: AQ 10 1000, RAL 9005
- Inlay: milled
- Colour: ADEC D207 Winchester










- AQ 10 1600 door pull handle made of high-grade steel
- Inlay: flush inox inlay
- Colour: RAL 3004

### AG08B

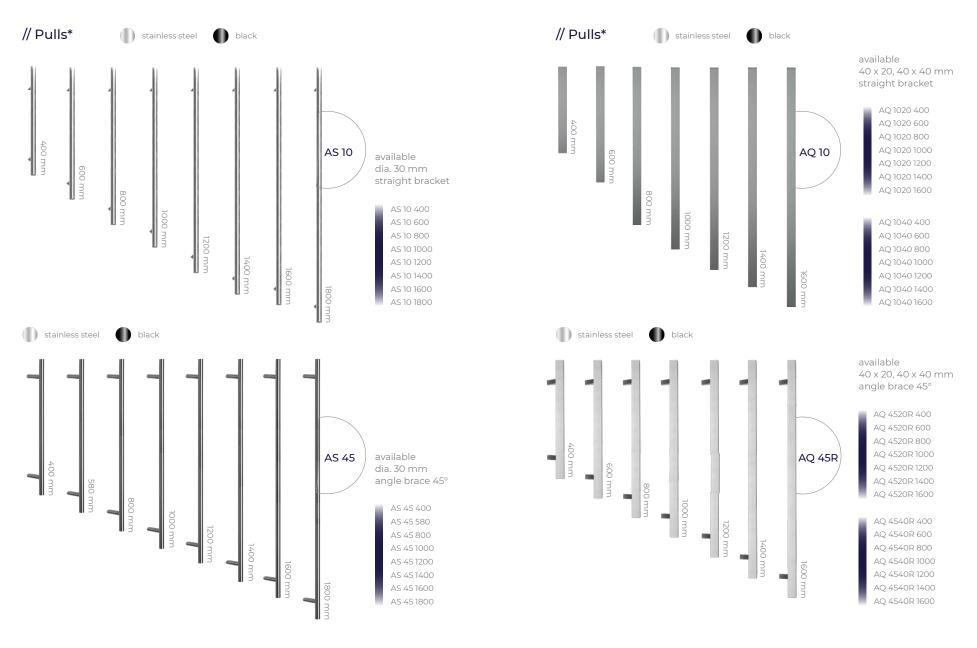
- AS 10D 1600 door pull handle made of high-grade steel
- Inlay: milled
- Colour: RAL 9007

- AQ 10 1600 door pull handle made of high-grade steel
- Colour: RAL 9006



- 1600 flush pull handle in RAL colour of your choice
- Colour: RAL 7016





 $<sup>\</sup>ensuremath{^*}$  Mounting kit included - see the price list for details.



### // Lever pull

### **ALUPROF STYLE**

1924216X: stainless steel, natural anode and inox, white, anthracite, black



### **ALUPROF STYLE**

1924218X: stainless steel, natural anode and inox, white, anthracite, black





1924231X: stainless steel, natural anode and inox, white, anthracite, black

### **ALUPROF LINE**

1924220: stainless steel, natural anode and inox, white, anthracite, black



ALUPROF LINE

1924229X: stainless steel,

natural anode and inox,

white, anthracite, black

1924231X stainless steel, natural anode and inox, white, anthracite, black

ALUPROF CLASSIC 1924111X: RAL





1924113X RAL

### FAPIM 8001289X: natural anode,





### SOBINCO HORIZON

8000997X: natural anode, anode inox. RAL



### SOBINCO EDGE

8H00127X: natural anode, anode inox, RAL



### // Rosettes

stainless steel



black

AGR 10





### // Scratch protection



AB 01

W 50 x H 100 mm



**AB 02** 

W 50 x H 100 mm



AB 03


W 50 x H 100 mm



**AB 04** 


W 100 x H 50 mm

### // Kickplates



Flush or glued kickplate AK 130

130 mm high



Flush or glued kickplate AK 60

60 mm high

### // Ornaments









# Aluprof offers a wide range of glass with motif, glass made of transparent or ornamental glass in its most popular models.

All door models come in variants with sidelight and toplight.

Variant 1: Sandblasted glass (motif)

Variant 2: Transparent glass

Variant 3: Ornamental glass

Variant 4: Safety glass

Sidelights and fixed lights include triple glazing units with warm glass spacers. Sidelights (fixed glazing) can be placed either on one or on both sides of the door assembly.

Maximum sidelight width: 1400 mm

### Ornaments (optional):

"Master-Point"

"Satinata"

"Master-Ligne"

"Master-Carre"

Other ornamental glass available on request.

For details, contact our sales representatives.

### // Wood effect / Concrete effect



Golden Oak ADEC D101



Rustic Oak ADEC D210



Swamp Oak ADEC D502



Vintage Oak ADEC D825



Ebony ADEC M102



Palisander ADEC M332



Walnut ADEC 0102



Walnut Vein ADEC 0205



Dark walnut ADEC 0306



Mahogany ADEC M103



Mahogany Sapeli ADEC M204



Pine ADEC S106



Pine ADEC S110



Fir ADEC J107



Fir ADEC S208



Beech ADEC B108



Cherry ADEC W109



Wenge ADEC W205



Winchester ADEC D207



Gean ADEC C110

// RAL & structural colours\*





Gean ADEC C212



Dark Cherry ADEC C106



Chestnut ADEC K101



Concrete ADEC E137

\* All RAL colours and structural colours as per the offer. The colours may vary slightly from the finished product.



Scan the QR code and download the PDF onto your mobile device



### **ALUPROF SA**

ul. Warszawska 153, 43-300 Bielsko-Biała, Poland tel. +48 33 81 95 300, fax +48 33 82 20 512 e-mail: aluprof@aluprof.eu, www.aluprof.eu

